Arkansas 211 Annual Impact Report

Statewide Report | 2023





Summary

In 2023, Arkansas 211 handled 38,772 contacts. This represented an increase of 15% compared to the previous year. The Arkansas 211 website hosted a total of 44,337 web sessions in 2023, an increase of 39% compared to the previous year.

Contacts and Web Sessions

38,772

Total Contacts

Year-over-Year Change

15%

780

Text Contacts

Year-over-Year Change

120%

114

Chat/Email Contacts

Year-over-Year Change

2%

44,337

Web Sessions

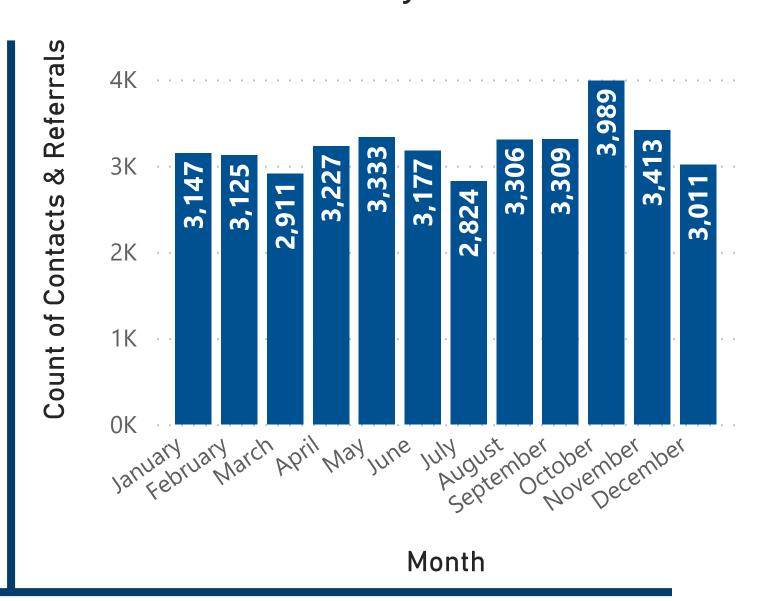
Year-over-Year Change

39%

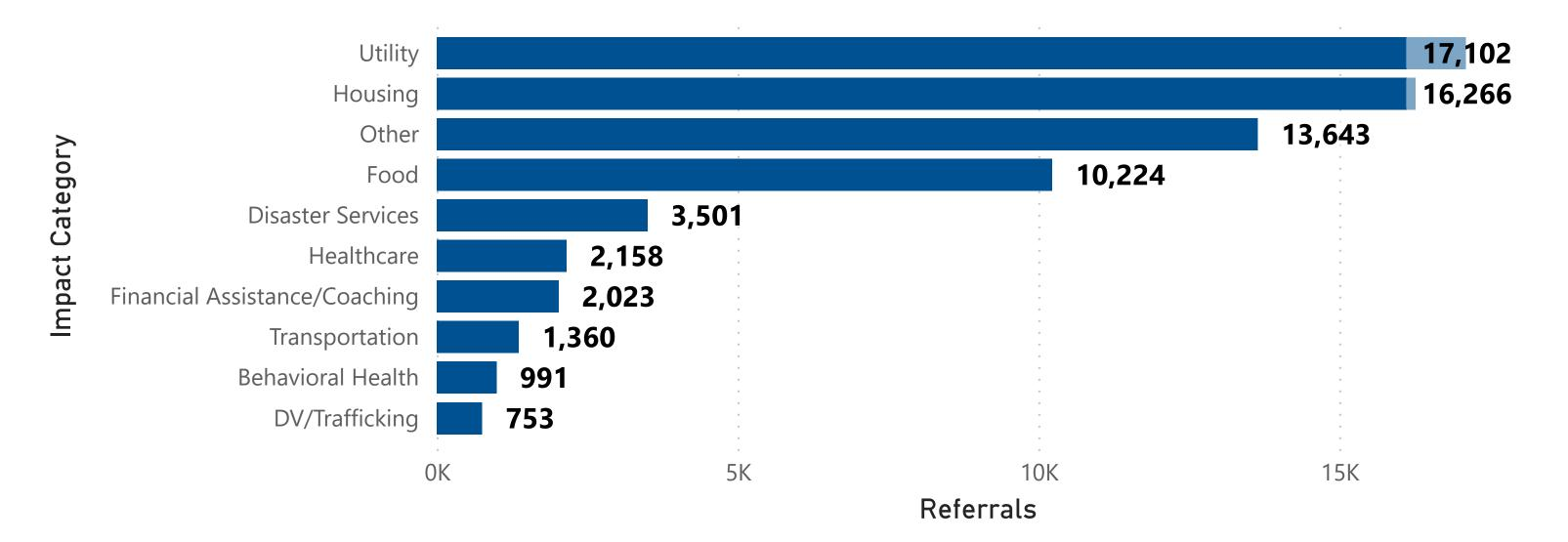
Top 10 Client Needs

Need	Contacts ▼	Connections
Electric Assistance	5,578	7,467
Gas Assistance	5,076	7,069
Rent Assistance	3,275	3,302
Comprehensive Information and Referral	3,211	3,581
Food Pantries	2,870	7,450
Temporary Financial Assistance	1,883	1,840
Water Assistance	1,691	1,994
Specialized Information and Referral	1,466	1,827
Transitional Housing/Shelter	1,320	1,893
Housing Related Coordinated Entry	1,186	1,172

Contacts by Month



Connections by Impact Category



Arkansas 211 Annual Impact Report

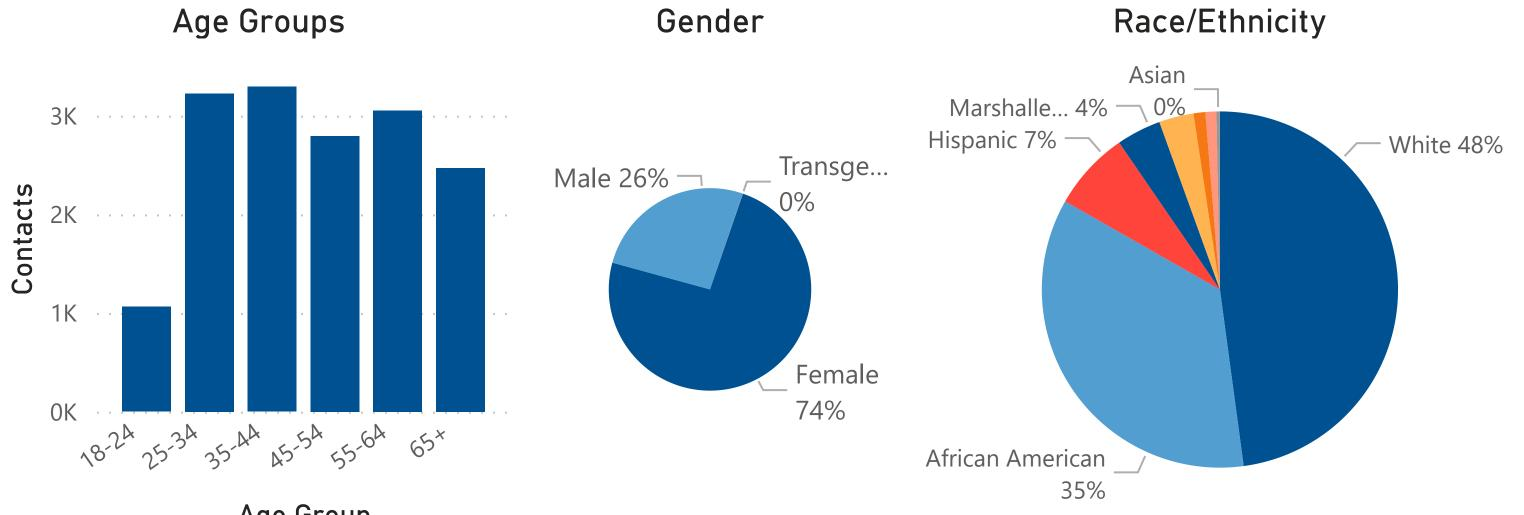
Statewide Report | 2023





Demographics

This data provides details about who used 211 services during 2023. Note that any contacts for which a question was refused or not collected are excluded from that question in the data displayed below.



Ag	е	Gr	0	u	p
					_

Age Group	Contacts	%
<18	32	0%
18-24	1,064	7%
25-34	3,227	20%
35-44	3,294	21%
45-54	2,794	18%
55-64	3,052	19%
65+	2,471	16%

Gender	Contacts ▼	%
Female	20,582	74%
Male	7,230	26%
Transgender	8	0%
Non-binary	3	0%

Ethnicity	Contacts	%
White	7,446	48%
African American	5,503	35%
Hispanic	1,118	7%
Marshallese	629	4%
Other	490	3%
Native American, Native Alaskan	166	1%
Bi-racial	154	1%
Asian	49	0%

Seniors and Children

29%
Households w/ Senior

43%
Households w/ Kids

Residence Type

62%Renter %

0K

20%Unhoused %

5K

Contacts

Datarr	VI COLLECO
UEIEIIG	al Source

Referral Source	Contacts	~ %
Agency	6,947	37%
Called Before	6,178	33%
Friend	2,833	15%
Website	1,289	7%
Media	873	5%
Outreach	829	4%

